Mixing-Induced Global Modes in Open Active Flow

Arthur V. Straube and Arkady Pikovsky

Department of Physics, University of Potsdam, Am Neuen Palais 10, PF 601553, D-14415, Potsdam, Germany (Received 28 June 2007; published 1 November 2007)

We describe how local mixing transforms a convectively unstable active field in an open flow into absolutely unstable. Presenting the mixing region as one with a locally enhanced effective diffusion allows us to find the linear transition point to an unstable global mode analytically. We derive the critical exponent that characterizes weakly nonlinear regimes beyond the instability threshold and compare it with numerical simulations of a full two-dimensional flow problem.

DOI: 10.1103/PhysRevLett.99.184503

In many natural and laboratory flows active chemical and biological processes may occur. Examples include chemical reactions in minimixers, plankton growth in ocean, see, e.g., [1] and references therein. Quite often this activity occurs in an open rather than in a closed geometry. Here the main issue is whether the throughflow is stronger or weaker than the activity. One has to compare the velocity of the throughflow with the velocity of the activity spreading due to diffusion. If the throughflow is stronger, the activity is "blown away" like a candle flame in a strong wind, in the opposite case a sustained activity can be observed [2]. This simple picture is valid, however, only for homogeneous media. Often additional vortexes are superimposed on a constant throughflow, due to, e.g., wakes behind islands in ocean currents or mixing enforced by revolving fan blades in laboratory experiments. We want to study under which conditions such an additional kinematic mixing in a strong open flow can lead to a transition to a sustained activity, and to characterize this transition quantitatively.

Our main model is a reaction-advection-diffusion equation for the dimensionless concentration of an active scalar field $u(\mathbf{r}, t)$

$$u_t + [\mathbf{V} + \mathbf{W}(\mathbf{r}, t)] \cdot \nabla u = D_0 \nabla^2 u + au(1 - u^p).$$
 (1)

Here V = (V, 0, 0) is a constant throughflow in x-direction, D_0 is a molecular diffusion of the scalar field. Activity is assumed to be of the simplest form: a linear growth with rate a with a saturation at u = 1. The nonlinearity index p is typically integer (1 or 2) for chemical reactions, while for biological populations a wide range of values of p has been recently reported [3]. Mixing is described by a spatially localized incompressible velocity field $W(\mathbf{r}, t)$, its intensity is denoted as W. Note that in the absence of fluid flow Eq. (1) is reduced to the famous Kolmogorov-Petrovsky-Piskunov-Fisher (KPPF) model of an active medium with diffusion (see, e.g., [4] for original references, analysis, and applications of KPPF), while for a = 0Eq. (1) describes a linear evolution of a passive scalar in a flow. Model (1) can be used for the description of biological activity, where u is, e.g., concentration of a growing plankton, advected by oceanic currents; for a possible laboratory realization see recent experiments with an autocatalytic reaction in a Hele-Shaw cell with a throughflow [5].

PACS numbers: 47.54.-r, 47.70.-n, 89.75.Kd

In the absence of flow, the diffusion causes the active state to spread forming eventually a front with velocity $V_f = 2\sqrt{aD_0}$ [6]. Thus, for vanishing mixing W=0, the activity is blown away provided $V>V_f$. For this parameter range the instability in Eq. (1) is convective and in the absence of external sources, no activity is observed in the medium. A nontrivial state is, however, possible if there is a localized source of the field u: then a growing tail stretches from this source in the downstream direction, where it eventually saturates at u=1. The linearized problem with a point $(\delta$ -function) source of intensity ε can be readily solved, yielding

$$u(x) = \varepsilon(\tilde{V})^{-1} \exp[xV/2D_0] \exp(-|x|\tilde{V}/2D_0), \quad (2)$$

$$u(\mathbf{r}) = \varepsilon (2\pi D_0)^{-1} \exp[xV/2D_0] K_0(|\mathbf{r}|\tilde{V}/2D_0), \quad (3)$$

in one- and two-dimensional setups (where K_0 is the modified Bessel function, $\tilde{V}=(V^2-V_f^2)^{1/2}$). Note that in both solutions $u\sim \exp(\mu_{\mp}x)$ as $x\to\pm\infty$, where $\mu_{\pm}=(2D_0)^{-1}(V\pm\tilde{V})$.

In this Letter we demonstrate, that beyond some critical intensity $W_{\rm cr}$, a localized mixing ${\bf W}({\bf r},t)$ turns the convective instability locally into the absolute one, which results in a stationary (in statistical sense) profile of u (see Fig. 1 for a sketch of the profile and Fig. 4 below for a numerical example). Beyond criticality $W>W_{\rm cr}$, the mixing region acts as an effective source of the field; in Fig. 1 this region is denoted as a "source." A "tail" where the field grows exponentially as in (2) and (3) extends downstream of the source. Further downstream stretches the "plateau" domain where u=1. Our main quantitative result, obtained by matching solutions in these three domains, is the critical exponent β relating the intensity of the effective source $\varepsilon_{\rm eff}$ with the mixing intensity: $\varepsilon_{\rm eff} \sim (W-W_{\rm cr})^{\beta}$.

To develop the theory we use the concept of global modes [7]. In this concept a self-sustained nonadvected pattern arises due to inhomogeneities of the system. Typically, one considers inhomogeneities of the growth rate a: if $a = a(\mathbf{r})$ has a hump where locally the front

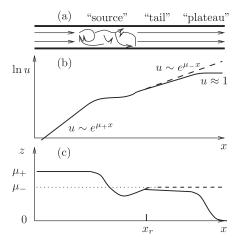


FIG. 1. (a) Quasi-one-dimensional open flow with a localized mixing zone. Panels (b) and (c) illustrate the construction of the nonlinear global mode, they show qualitative profiles u(x) and $z(x) = u^{-1} \frac{du}{dx}$ in the linear approximation at the criticality (dashed line) and in nonlinear regime slightly beyond criticality (full line). In the latter case the profile is nearly linear for $x < x_r$ but deviates due to nonlinear terms for $x > x_r$, see discussion of Eq. (14). Regions source, tail, and plateau are explained in the text.

velocity is large $V_{\rm f}^{\rm loc} > V$, then a global mode appears, located at this hump and downstream. In this Letter we are interested in another, mixing-based mechanism of a global mode appearance. It can be easily understood if the concept of effective diffusion (see, e.g., [8]) is used to describe the mixing term in (1). In this approach, we phenomenologically introduce effective diffusivity $D(\mathbf{r}) = D_0 + D_{\rm mix}(\mathbf{r})$ that accounts for the coarse grained mixing dynamics, and write instead of (1) an equation with a nonhomogeneous diffusion

$$u_t + \mathbf{V} \cdot \nabla u = \nabla [D(\mathbf{r}) \nabla u] + au(1 - u^p). \tag{4}$$

A hump of diffusivity $D(\mathbf{r})$ leads to an increase of the local front velocity V_f , and one expects that when the front propagation prevails over the throughflow, a stationary global mode can appear, producing a mixing-induced sustained structure. We focus on a geometry shown in Fig. 1(a): in a constant open flow there is a localized region of strong mixing, which, as we will see below, is not necessarily chaotic or turbulent. The theory below will be developed for a one-dimensional case, which is relevant, e.g., for flows in a micropipe; the results will be supported by numerical simulations of two-dimensional flows. We restrict ourselves to this case because of computational simplicity, and also because two-dimensional flows are relevant for many geophysical and laboratory (especially in microfluidics) experimental situations.

We start with a linear analysis of a one-dimensional situation, described by the linearized at u = 0 Eq. (4):

$$\frac{\partial u}{\partial t} + V \frac{\partial u}{\partial x} = \frac{\partial}{\partial x} \left[D(x) \frac{\partial u}{\partial x} \right] + au. \tag{5}$$

We look for an exponentially growing in time solution and with an ansatz $u(x, t) \sim \exp[\lambda t + \int_{-\infty}^{x} z(\xi) d\xi]$ obtain

$$\frac{dz}{dx} = -z^2 + \frac{V - \frac{dD(x)}{dx}}{D(x)}z - \frac{a - \lambda}{D(x)}.$$
 (6)

As $|x| \to \infty$ we have a homogeneous medium with $D = D_0$; here the solution should tend to values $z_{\pm}^0 = (2D_0)^{-1}(V \pm \sqrt{V^2 - 4(a - \lambda)D_0})$ at which the right-hand side of (6) vanishes. More precisely, as $x \to -\infty$ we have $z \to z_{\pm}^0$ and as $x \to \infty$ we have $z \to z_{\pm}^0$. With these two boundary conditions one easily finds the solution of (6) numerically, matching at z = 0 integrations starting at large |x| from the values z_{\pm}^0 . In a particular analytically solvable case of a piecewise-constant diffusivity: $D = D_0$ for |x| > l and $D = D_1 > D_0$ for |x| < l, one can perform the integration analytically and obtain the equation for the growth rate λ :

$$l = \frac{2D_1}{\sqrt{4(a-\lambda)D_1 - V^2}} \arctan \sqrt{\frac{V^2 - 4(a-\lambda)D_0}{4(a-\lambda)D_1 - V^2}}.$$
 (7)

The value $\lambda=0$ corresponds to the onset of global instability, in this case (7) gives the relation between the critical values $l_{\rm cr}$ and $D_{\rm 1cr}$:

$$l_{\rm cr} = \frac{2D_{\rm 1cr}}{\sqrt{4aD_{\rm 1cr} - V^2}} \arctan \sqrt{\frac{V^2 - V_f^2}{4aD_{\rm 1cr} - V^2}}.$$
 (8)

From (8) it follows that $D_{1 {
m cr}} \to \infty$ as $l_{{
m cr}} \to l_{{
m min}} = \tilde{V}/(2a)$. In other words, there exists a minimal size of the mixing region, so that for $l < l_{{
m min}}$ even a very strong mixing, with a very large effective diffusion, cannot create a global mode (the same is true for a smooth profile of D(x); note also that the size of the mixing region is not limited from above). This is in contrast to the situation when the global mode is induced by a local hump of the growth rate a (cf. [9]): here one can obtain instability even when a(x) is highly localized (a delta function), a global mode then looks as in (2) and (3). A similar analysis performed for a two-dimensional inhomogeneous version of Eq. (5) also yields a minimal radius of a diffusive spot that can lead to instability.

Next we discuss the linear stability not in the framework of the effective diffusion model (4), but in the full reaction-advection-diffusion problem as in Eq. (1). After the linearization we arrive at a linear stability problem

$$u_t + (\mathbf{V} + \mathbf{W}(\mathbf{r}, t)) \cdot \nabla u = D_0 \nabla^2 u + au,$$
 (9)

which is nonstationary if the velocity field **W** is time dependent. Then the proper way to determine the stability is to calculate the largest Lyapunov exponent (LE) $\Lambda = \langle \frac{d}{dt} \ln ||u|| \rangle$. This can be done numerically, as described in Ref. [10]. Noteworthy in this consideration we are not restricted to a deterministic flow, as the LE can be calculated also for a randomly or chaotically time-dependent field $\mathbf{W}(\mathbf{r},t)$.

We have calculated the LE for a linearized twodimensional reaction-advection-diffusion Eq. (9) subject to a constant open flow with a superimposed oscillating vortex, described by the stream function

$$\Psi(x, y) = Vy + W \exp[-(x^2 + y^2)R^{-2}]\cos(\omega t). \quad (10)$$

We fixed V=1, R=1 and $\omega=2$, and calculated the LE Λ for different molecular diffusion constants D_0 and vortex intensities W (Fig. 2). Note that the parameter a simply shifts the LE, therefore we plot $\Lambda-\Lambda_0$, where $\Lambda_0=a-V^2/(4D_0)$ is the LE for a nonmixed flow. One can see that the mixing-induced enhancement of field growth is mostly pronounced for small diffusion and is maximal at $W\approx 3$. This is the mixing strength at which a chaotic saddle [1] in the Lagrangean particle trajectories appears. A further increase of the vortex intensity does not lead, however, to a significant growth of the LE.

Now we develop a nonlinear theory of the global mode. It is clear that the nonlinear saturation stops the exponential growth of a slightly supercritical linear mode and leads to a nonlinear solution with a finite amplitude. Our aim is to describe the dependence of this amplitude on the deviation from criticality. First we notice that the very notion of the amplitude is here nontrivial. Indeed, the nonlinear solution looks as in Fig. 1(b) (cf. Fig. 4, below); it saturates to u=1in the downstream direction. However, outside the mixing region the field looks like a solution caused by a localized field source. Thus, we can take the effective intensity of this source $\varepsilon_{\rm eff}$, which is proportional to the characteristic field amplitude in the mixing region u(0) [see relations (2) and (3)], as the order parameter of the transition. The deviation from the criticality we will measure with the growth rate λ , for which holds $\lambda \propto W - W_{\rm cr}$ in the full model (1) or $\lambda \propto D - D_{\rm cr}$ in model (4).

We will consider the simplest possible setup, namely, the nonlinear modification of one-dimensional Eq. (5):

$$\frac{\partial u}{\partial t} + V \frac{\partial u}{\partial x} = \frac{\partial}{\partial x} \left[D(x) \frac{\partial u}{\partial x} \right] + au(1 - u^p). \tag{11}$$

We look for a stationary global mode u(x), and rewrite this equation as the system

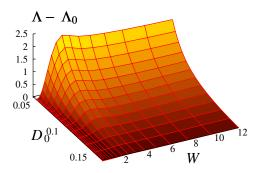


FIG. 2 (color online). Lyapunov exponent characterizing stability of the global mode mixed by periodically blinking vortex (10). A similar picture holds for a stationary vortex.

$$\frac{dz}{dx} = -z^2 + \frac{V - \frac{dD(x)}{dx}}{D}z - \frac{a}{D} + \frac{a}{D}u^p, \tag{12}$$

$$\frac{du}{dx} = zu. ag{13}$$

We consider this system separately in two spatial domains. The first, linear region, includes the inflow and the mixing domains ("source" in Fig. 1): $-\infty < x < x_r$, where the field u(x) remains small. In the second, outflow region $x_r <$ $x < \infty$, the field u further grows (tail) and nonlinearly saturates (plateau). In the linear region, because of smallness of the field, we can neglect u^p in (12), thus we obtain an equation similar to (6). The only difference is that because we look for a stationary solution, in (12) the term $\sim \lambda$ is absent. Near the criticality, where λ is small, we can consider this term as a perturbation, therefore the solution of (12) in the linear region is close to the solution of Eq. (6); it has the asymptotic $z \to \mu_+$ as $x \to -\infty$. Because of the perturbation term $\propto \lambda$, at the right border of the linear region z deviates from μ_{-} : the deviation $\mu_- - z(x_r)$ is proportional to λ , and, thus, to $D - D_{cr}$. At x_r the field u is small and $u(x_r) \propto u(0)$.

Next we consider full equations (12) and (13) in the nonlinear region $x > x_r$. Here the solution should tend as $x \to \infty$ to the saddle fixed point u = 1, z = 0. Thus, starting integration from large values of x in the negative direction, we have to follow the stable manifold of this saddle and match this solution at $x = x_r$ with the obtained above. Because the value to be matched $z(x_r)$ is very close to μ_- , in the region where the solution (z, u) approaches $[z(x_r), u(x_r)]$ we can write $z^2 \approx \mu_-^2 - 2\mu_- \Delta z$ to obtain

$$\frac{d}{dx}\Delta z = (\mu_+ - \mu_-)\Delta z - \frac{a}{D}u^p(x_r)e^{p\mu_-(x-x_r)}.$$
 (14)

Here, since $\Delta z = \mu_- - z(x)$ is small, we have approximated the solution of (13) as $u \approx u(x_r)e^{\mu_-(x-x_r)}$. Because linear inhomogeneous Eq. (14) is solved in the *negative* in the *x* direction, the solution follows the *slowest* exponent: $\Delta z \propto \exp[\gamma(x-x_r)]$, where $\gamma = \min(\mu_+ - \mu_-, p\mu_-)$.

At the criticality, the region of validity of the exponential solution $\Delta z \propto \exp[\gamma(x-x_r)]$ becomes very large. Thus it is dominant for small deviations from criticality λ ; therefore, we can estimate the coordinate x_s at which the field u saturates (i.e., we reach the state $u \approx 1$ and $z \approx 0$) from the relations above: from $-\mu_- \approx [z(x_r) - \mu_-]e^{\gamma(x_s-x_r)}$ it follows $(x_s-x_r)\approx -\gamma^{-1}\ln[\mu_--z(x_r)]$. Substituting this in the expression for u(x), we obtain $u(x_r)\propto [\mu_--z(x_r)]^{\mu_-/\gamma}$. Now we take into account that $\mu_--z(x_r)\propto D-D_{\rm cr}$, and, because the evolution of u in the interval $0 < x < x_r$ only weakly depends on the criticality, $\varepsilon_{\rm eff} = u(0) \propto u(x_r)$. The final expression for the scaling law of the amplitude of the global mode thus reads

$$\varepsilon_{\rm eff} \propto \lambda^{\beta}, \qquad \beta = \frac{\mu_{-}}{\gamma} = \max\left(\frac{\mu^{-}}{\mu_{+} - \mu_{-}}, \frac{1}{p}\right). \quad (15)$$

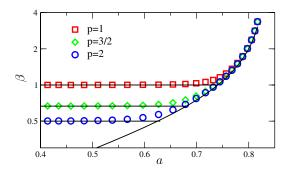


FIG. 3 (color online). The critical exponent β calculated for the model (1) (symbols), compared with theoretical prediction (16) (lines). One can clearly see the crossover between two regimes of the field saturation in dependence on parameter a, the latter is related to v in (16) via $v \sim a^{-1/2}$.

The critical index β depends only on the nonlinearity index p and on the dimensionless velocity $v = V/V_f$:

$$\beta = \begin{cases} p^{-1} & \text{if } v > \frac{2+p}{2\sqrt{1+p}}, \\ \frac{v - \sqrt{v^2 - 1}}{2\sqrt{v^2 - 1}} & \text{if } 1 < v < \frac{2+p}{2\sqrt{1+p}}. \end{cases}$$
(16)

This main result of our Letter can be physically interpreted as follows. The exponent β is determined solely by the nonlinearity index p if the throughflow velocity is much larger than the front velocity (v large). Here the field in the plateau domain (see Fig. 1) is effectively uncoupled from the source, and the saturation of the instability is due to the local nonlinearity at the source. For a small throughflow velocity (v close to 1) the plateau state interacts with the source via the tail. Because of this "remote control," the field at the source is saturated more efficiently than due to nonlinearity, here the exponent β is determined solely by the form of the tail, which depends on the velocities ratio v.

Below we check formula (16) with direct numerical simulations of model (1). A stationary vortex (10) with $\omega = 0$ and R = 1 was imposed on a constant flow with V = 1. Keeping the diffusion constant fixed $D_0 = 0.3$, for different field growth rates a we have found, from the linearized equations, the critical vortex intensities $W_{\rm cr}$ at which the global mode becomes first unstable. Then we solved full nonlinear equations close to criticality and found the exponent β according to (15). The stationary problem was solved with a finite difference method in a domain $0 \le x \le 60$, $0 \le y \le 40$ with periodic boundary conditions in y and conditions u(0) = 0, $\frac{\partial u}{\partial x}(60) = 0$. The results are presented in Fig. 3; they are in very good agreement with the theoretical prediction (15) and (16). Figure 4 shows the example of the stationary mode appearing beyond the instability threshold.

In summary, we have described the mixing-induced transition from a convectively unstable active field in an open flow to a persistent global mode. Our theoretical

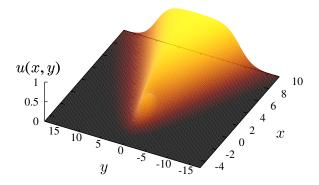


FIG. 4 (color online). The active field behind a vortex with W = 4 placed at x = y = 0, for V = 1, a = 0.5, $D_0 = 0.3$, p = 2.

approach bases on the representation of the mixing region as a domain with locally enhanced effective diffusion. For a nonlinear regime close to criticality we have derived the critical exponent β (16) that depends only on two parameters of the system: the dimensionless flow velocity v normalized by that of the front, and the nonlinearity index p. For large velocities the critical exponent depends only on the system's nonlinearity, which means a local in space saturation of the instability. For small velocities the exponent is a function of velocity, here the growing downstream tail of the active field imposes the saturation. Notably, this prediction of the one-dimensional theory is in a good accordance with two-dimensional calculations.

We thank E. Knobloch, U. Feudel, S. Kuznetsov, N. Shnerb, and B. Eckhardt for discussions and DFG (SPP 1164 "Nano- and Microfluidics") for support.

- [1] T. Tél et al., Phys. Rep. 413, 91 (2005).
- [2] S. P. Kuznetsov *et al.*, J. Chem. Phys. **106**, 7609 (1997);
 P. N. McGraw and M. Menzinger, Phys. Rev. E **68**, 066122 (2003);
 M. Sandulescu *et al.*, Tellus, Ser. A, Dyn. Meteorol. Oceanogr. **58**, 605 (2006).
- [3] R.M. Sibly et al., Science 309, 607 (2005).
- [4] J.D. Murray, *Mathematical Biology* (Springer, Berlin, 1993), Chap. 11.
- [5] M. Leconte et al., Phys. Rev. Lett. 90, 128302 (2003).
- [6] W. van Saarloos, Phys. Rep. 386, 29 (2003).
- J. M. Chomaz, P. Huerre, and L. G. Redekopp, Phys. Rev. Lett. 60, 25 (1988); A. Couairon and J.-M. Chomaz, Physica (Amsterdam) 108D, 236 (1997); S. M. Tobias, M. R. E. Proktor, and E. Knobloch, *ibid.* 113D, 43 (1998).
- [8] P.E. Dimotakis, Annu. Rev. Fluid Mech. 37, 329 (2005).
- [9] K. A. Dahmen, D. R. Nelson, and N. M. Shnerb, J. Math. Biol. 41, 1 (2000); D. R. Nelson and N. M. Shnerb, Phys. Rev. E 58, 1383 (1998).
- [10] A. Pikovsky and O. Popovych, Europhys. Lett. **61**, 625 (2003).